PNEUMATIC CONVEYOR

Description:

This pneumatic conveyor is unique and is patented. It was designed to provide an effective and affordable solution to the problems of conveying parts and disposing of waste. This beltless system conveys stampings and waste from the tool area by vibration alone.

A specially designed guide channel which is screwed to the body of the conveyor vibrates rhythmically slowly forwards and fast backwards. The mass inertia of the parts is used to move them forwards. In this way the parts in the guide channel progress gently towards the storage containers.

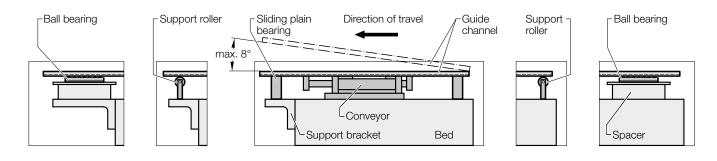
The conveyor is maintenance-free and has a very low air consumption so is extremely economical in operation.

The pneumatic conveyor is quiet running and very user friendly.

The conveyor was originally designed for press shop use but can be used as a conveyor with any tool. Blockages are a thing of the past whether the conveyor is feeding parts for assembly or removing and disposing of stampings and waste parts.

Guides

We recommend three options for supporting a long guide channel: 1) Ball bearings 2) Roller supports 3) Sliding plain bearings



Technical data:

	Max. load	air consumption	sound level	Stroke length	Guide channel weight Despatch weight	
Model	[kg]	[l/min.]	[db-A]	[mm]	max. [kg]	[kg]
2199.03	3	0,55	68	20	1,4	1,4
2199.10	10	1,25	68	25	2,7	2,8
2199.40.1	40	5,42	70	27	5,4	7,2
2199.70	70	5,42	70	27	11,3	5,5

Recommended number of strokes: 120 /min.

Speed of travel: 8 - 10 m/min. Operating pressure: 4 - 5.5 bar

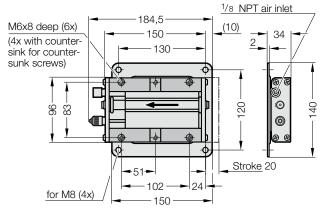


Note:

Do not exceed 5.5 bar as excess pressure will damage the transporter. Additional protection for the transporter can be provided by including a service unit in the circuit. This consists of a filter, pressure control valve and lubricator.

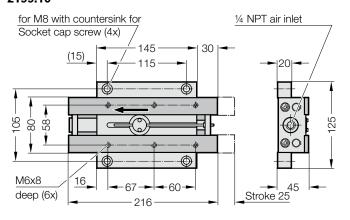
PNEUMATIC CONVEYOR

2199.03

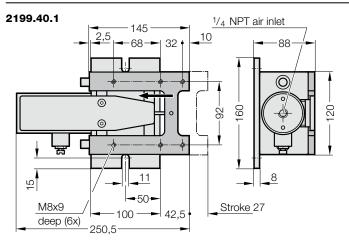




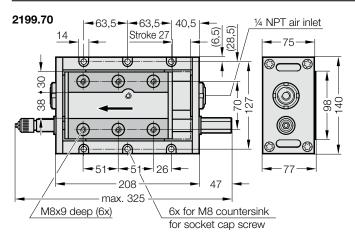
2199.10













PNEUMATIC CONVEYOR

